

# Harvatek Surface Mount CHIP LEDs Approval Sheet Model No.: HT-297HQ/GQ

Acknowledged by

Section Manager

**Production Engineering Dept.** 

Manager

**Production Engineering Dept.** 

Official Product	Official Product HT Part No. HT-297HQ/GQ Your Part No.			Data Sheet No.
Tentative Product	********	********		HDS-297-K134
Specifications are subject to changes for improvement without advance notice. Proprietary data, drawings, and company confidential all rights reserved.		2004/8/18	Version of 1.0	Page 1/13



INTRODUCTION	3
PRODUCT SPECIFICATION	4
ATTENTION: ELECTRICSTATIC DISCHARGE (ESD) PROTECTION	4
LABEL SPEC.:	5
PRODUCT FEATURE	7
ELECTRO-OPTICAL CHARACTERISTICS	7
SOLDERING	7
Absolute Maximum Ratings Characteristics of HT-297 Series	
PACKAGING TAPE, REEL, AND PACKING MODEL	9
TAPE DIMENSION  REEL DIMENSION  PACKING MODEL	9
DRY PACK	10
CAUTIONS OF PICK AND PLACE	11
PRECAUTIONS	11
REFLOW SOLDERING	
REWORK	
CLEANING  CAUTIONS OF PICK AND PLACE	
RELIABILITY TEST	13

Official Product	Product HT Part No. HT-297HQ/GQ Your Part No.		Data Sheet No.	
Tentative Product	*******	********		HDS-297-K134
Specifications are subject to changes for improvement without advance notice. Proprietary data, drawings, and company confidential all rights reserved.		2004/8/18	Version of 1.0	Page 2/13



## Introduction

- The information contained herein is presented only as a guide for the applications of our products. No responsibility is assumed by HARVATEK for any infringements of intellectual property or other rights of the third parties which may result from it use.
- Harvatek is continually effort to improve the quality of its products. Nevertheless, semiconductor devices in general can malfunction or fail due to their inherent electrical sensitivity and vulnerability to physical stress. It is the responsibility of the buyer, when utilizing HARVATEK products, to comply with the standards of safety in making a safe design for the entire system, and to avoid situations in which a malfunction or failure of such HARATEK products cause loss of human life, bodily injury or damage to property.
- The HARVATEK products listed in this document are intended for usage in general electronics (computer, personal equipment, office equipment, industrial robotics, domestic, etc...) These products are neither intended nor warranted for usage in equipment that requires extraordinarily high quality and/or reliability or a malfunction or failure of which may cause loss of human life or bodily injury.
- In developing your designs, please ensure that HARVATEK products are used within specified operating ranges as set forth in the most recent HARVATEK products specifications.
- Also, please keep in mind the precautions listed in this document.

Official Product	Official Product HT Part No. HT-297HQ/GQ Your Part No.		Data Sheet No.	
Tentative Product	*******	******		HDS-297-K134
Specifications are subject to changes for improvement without advance notice. Proprietary data, drawings, and company confidential all rights reserved.		2004/8/18	Version of 1.0	Page 3/13



## **Product Specification**

	Specification	Material	Quantity
lv	HQ:28-112.5mcd		
	GQ:18-72mcd		
	@20mA/ Ta= 25 <sup>o</sup> C		
	Tolerance: <u>+</u> 10%		
lambda(λ <sub>D</sub> )	HQ:620-650nm		
	GQ:570-577nm		
	@20mA/ Ta= 25 <sup>o</sup> C		
Vf	HQ:1.6 ~ 2.4		
	GQ:1.6 ~ 2.4		
	@20mA/ Ta= 25 <sup>o</sup> C		
lr	< 100 µA @ V <sub>R</sub> = 5 V		
Resin	Milky White	Epoxy resin	
Carrier tape	According to EIA 481-1A specs	Conductive black tape	4000pcs per reel
Reel	According to EIA 481-1A specs	Conductive black	
Label	HT standard	Paper	
Packing bag	220x240mm	Aluminum laminated bag/ no-zipper	One reel one bag
Carton	HT standard	Paper	Non-specified

## Others:

Every mid-box will be loaded 5 reels. These 5 reels can be different in lot, Iv, lambda, or Vf. Every reel will have an independent label to identify its specification and the mid-box there will have a corresponding label post on it.

## ATTENTION: Electric static Discharge (ESD) protection



The symbol shown on the page herein to introduce 'Electro-Optical

Characteristics'. ESD protection for GaP and AlGaAs based chips is still necessary even though they are safe in low static-electric discharge. Parts built with AlInGaP,

GaN, or/and InGaN based chips are **STATIC SENSITIVE devices**. ESD protection has to considered and taken in the initial design stage.

If manual work/process is needed, please ensure the device is well protected from ESD during all the process.

Official Product HT Part No. HT-297HQ/GQ		Your Part No.		Data Sheet No.
Tentative Product	Product ************************************		HDS-297-K134	
Specifications are subject to changes for improvement without advance notice. Proprietary data, drawings, and company confidential all rights reserved.		2004/8/18	Version of 1.0	Page 4/13



# Label Spec.:

HARVATEK 🔬	Date: yyyy/mm/dd
CUSTOMER P/N:	
HARVATEK P/N:	QTY: PCS
	11 11111 11111 111111
	QC

**■**Customer P/N: To Be Defined

■ Harvatek P/N

H T - 2 9 7 HQ/GQ

<del>_</del>	▼
Series Name	Emitting Color
	HQ:
HT-297: 1.6x0.8x0.5mm	Ultra Bright Red
	GQ:
	Ultra Bright Yellow Green

Lot No.

1 2 3 4 5 6 7 8 9 10 P 1 2 2 3 0 A - D T

Code 1	Code 2	Code 3	Code 4, 5	Code 6, 7	Code 9	Code 10
	Mfg. Year	Mfg. Month	Mfg. Date	Lots	Resin Color	Packaging
		1: Jan.				
	Z: 2000	2: Feb.				
luto mo ol	1: 2001			04 00	D. Miller White	T. Tanad Deal
Internal	2: 2002	9: Sep.	1~31/ (30)	01~99,	D: Milky White	T: Taped Reel
Tracing Code	3: 2003	A: Oct.		A,B,C		
		B: Nov.				
		C: Dec.				

Official Product	ial Product HT Part No. HT-297HQ/GQ Your Part No.		Data Sheet No.	
Tentative Product	*********	*******		HDS-297-K134
	ect to changes for improvement Proprietary data, drawings, and rights reserved.	2004/8/18	Version of 1.0	Page 5/13



# ■ Iv Bin: Red / Yellow Green

Color	Bin Code	Spec. Range
	N	28-45mcd
Red	Р	45-72mcd
	Q	72-112.5mcd
Yellow Green	М	18-28mcd
	N	28-45mcd
	Р	45-72mcd

# ■ Color Bin: Red / Yellow Green

Color	Bin Code	Spec. Range
Red	-	620-650nm
Yellow Green	D	570.5-573.5nm
	E	573.5-576.5nm

# ■ Vf Bin: Red / Yellow Green

Color	Bin Code	Spec. Range
Red	-	1.6-2.4V
Yellow Green	-	1.6-2.4V

Official Product	HT Part No. HT-297HQ/GQ	Your Part No.		Data Sheet No.
Tentative Product	*********	*******		HDS-297-K134
Specifications are subject to changes for improvement without advance notice. Proprietary data, drawings, and company confidential all rights reserved.		2004/8/18	Version of 1.0	Page 6/13



## **Product Feature**

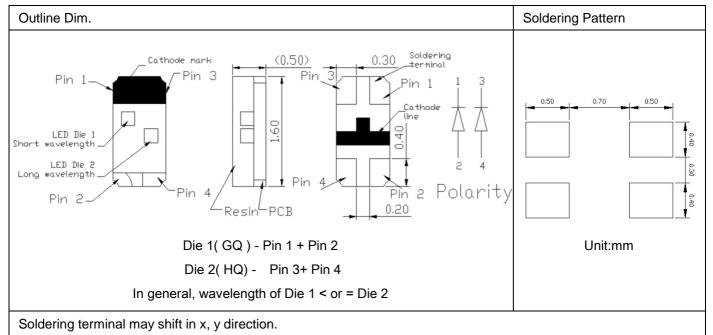
## **Electro-Optical Characteristics**

(IF @ 20mA, Ta 25 °C)

Code for porte	Lighting Color	Material	V <sub>F</sub>	(V)		λ (nm)	(··· ( <b></b> = 0	I <sup>*</sup> <sub>V</sub> (mcd)
Code for parts	ode for parts Lighting Color	Material	typ	max	λь	λp	Δλ	Min
	Ultra Bright Red (HQ)	AllnGaP	1.9	2.4	632	645	17	28
HT-297HQ/GQ	Ultra Bright Yellow Green (GQ)	AllnGaP	1.9	2.4	572	574	20	18

# Package Outline Dimension and Recommended Soldering Pattern for Reflow Soldering

Unit: mm Tolerance: +/-0.1



# **Absolute Maximum Ratings**

(Ta 25 °C)

Series	P <sub>d</sub> (mW)	I <sub>F</sub> (mA)	I <sub>FP</sub> (mA)	V <sub>R</sub> (V)	I <sub>R</sub> (uA)	T <sub>OP</sub> (°C)	T <sub>ST</sub> (°C)
HT-297HQ/GQ	48	20	100**	5	<100@ V <sub>R</sub> = 5	-30~+80	-40~+85

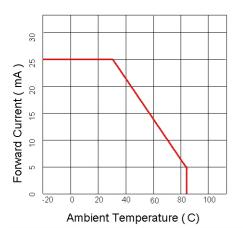
<sup>\*\*</sup> Condition for I<sub>FP</sub> is pulse of 1/10 duty and 0.1msec width

Official Product	HT Part No. HT-297HQ/GQ	Your Part No.		Data Sheet No.
Tentative Product	********	*******		HDS-297-K134
Specifications are subject to changes for improvement without advance notice. Proprietary data, drawings, and company confidential all rights reserved.		2004/8/18	Version of 1.0	Page 7/13

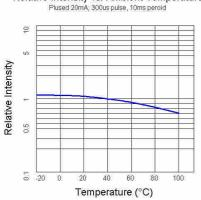


## **Characteristics of HT-297 Series**

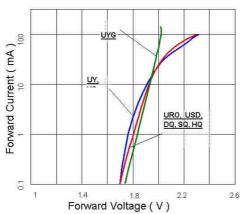
#### Forward Current vs. Ambient Temperature



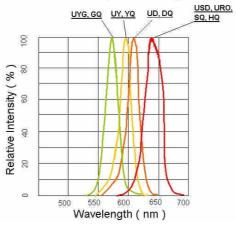
Relative Intensity vs. Ambient Temperature



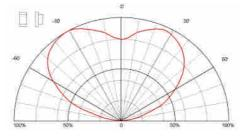
Forward Voltage vs. Forward Current



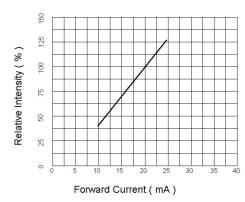
Relative Intensity vs. Wavelength



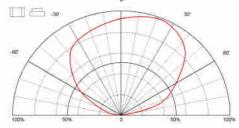
**Directive Characteristics** 



Relative Intensity vs. Forward Current



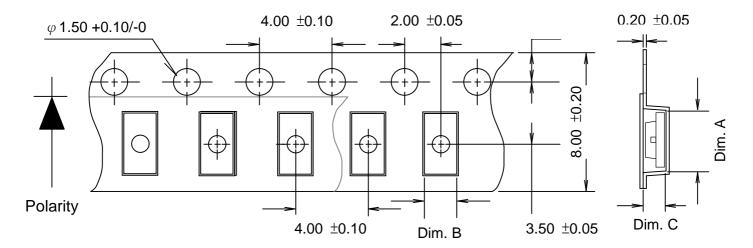
#### **Directive Characteristics**



Official Product	HT Part No. HT-297HQ/GQ	Your Part No.		Data Sheet No.
Tentative Product	*********	******		HDS-297-K134
	ect to changes for improvement Proprietary data, drawings, and rights reserved.	2004/8/18	Version of 1.0	Page 8/13

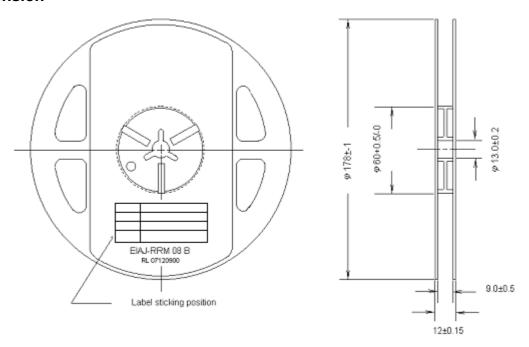


# Packaging Tape, Reel, and Packing Model Tape Dimension



Part No.	Dim. A	Dim. B	Dim. C	Q'ty/Reel
HT-297	1.75±0.05	0.90±0.05	0.60±0.05	4K

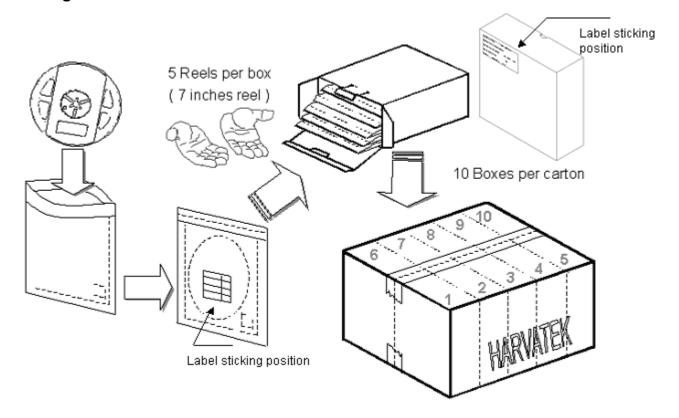
# **Reel Dimension**



Official Product	HT Part No. HT-297HQ/GQ	Your Part No.		Data Sheet No.
Tentative Product	*********	******		HDS-297-K134
	ect to changes for improvement Proprietary data, drawings, and rights reserved.	2004/8/18	Version of 1.0	Page 9/13



## **Packing Model**



5 boxes per carton is available according to shipping quantity.

# **Dry Pack**

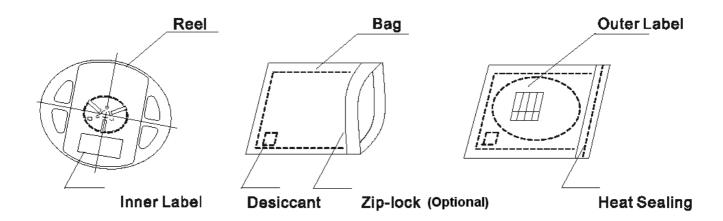
Any SMD optical device, like this chip LED, is **MOISTURE SENSITIVE device**. Avoid absorbing moisture at any time during transportation or storage. Every reel will be packaged in the moisture barrier anti-static bag (Specific bag material will depend upon customers' requirement or option). And the bag is well sealed before shipment.

By customer's requirement, we will put a humidity indicator in each moisture barrier anti-static bag before shipment.

The package is the following:

Official Product	HT Part No. HT-297HQ/GQ	Your Part No.		Data Sheet No.
Tentative Product	*********	******		HDS-297-K134
	ect to changes for improvement Proprietary data, drawings, and rights reserved.	2004/8/18	Version of 1.0	Page 10/13





#### **Cautions of Pick and Place**

It should be avoided to load stress on the resin during high temperature.

Avoid rubbing or scraping the resin by any object.

Electric-static may cause damage to the component. Please confirm that the equipment grounding well. Using an ionizer fan is recommended.

## **PRECAUTIONS**

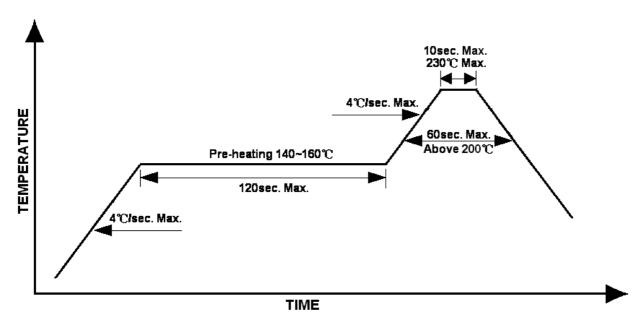
- 1. Avoid absorbing moisture at any time during transportation or storage.
- 2. Anti-Static process is needed especially when handling GaN, InGaN, and AllnGaP products.
- 3. It is suggested to connect the unit with a proper series current limit resistor. Avoid driving reverse voltage over the specification of LEDs when turning the unit ON/OFF.
- 4. Any application should refer to the specifications of absolute maximum ratings.
- 5. Avoid any direct contact with the viewing area.
- 6. If possible, assemble the unit in a clean room or dust-free environment.

# **Reflow Soldering**

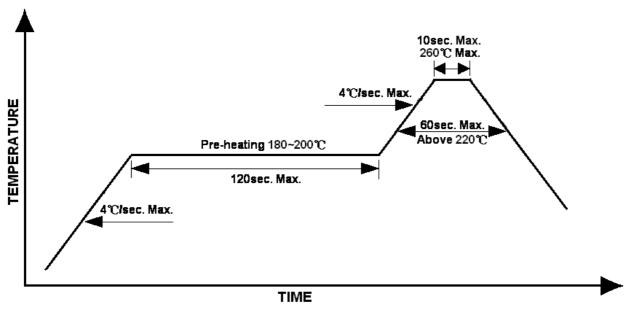
- Recommend tin glue specifications:
   Melting temperature: 178~192 °C
- Never take next process until the component is cooled down to room temperature after reflow.
- ◆ The recommended reflow soldering profile (measuring on the surface of the LED resin) is following:

Lead Solder

Official Product	HT Part No. HT-297HQ/GQ	Your Part No.		Data Sheet No.
Tentative Product	*********	*******		HDS-297-K134
Specifications are subject to changes for improvement without advance notice. Proprietary data, drawings, and company confidential all rights reserved.		2004/8/18	Version of 1.0	Page 11/13



Lead-free Solder



## Rework

- ♦ Customer must finish rework within 5 sec. under 260 °C.
- The head of iron cannot touch copper foil.
- ♦ Twin-head type is preferred.

# Cleaning

The conditions of cleaning after soldering:

An alcohol-based solvent such as isopropyl alcohol (IPA) is recommended.

Temperature×Time: <50  $^{\rm O}$ C×30sec, or <30  $^{\rm O}$ C×3min

Official Product	HT Part No. HT-297HQ/GQ	Your Part No.		Data Sheet No.
Tentative Product	*******	*******		HDS-297-K134
Specifications are subject to changes for improvement without advance notice. Proprietary data, drawings, and company confidential all rights reserved.		2004/8/18	Version of 1.0	Page 12/13



Ultra sonic cleaning: < 15W/ bath; Bath volume: 1liter max.

Curing: 100 °C max, <3min

Do not contact with component on the assembly board.

# **Cautions of Pick and Place**

It should be avoided to load stress on the resin during high temperature.

Avoid rubbing or scraping the resin by any object.

Electric-static may cause damage to the component. Please confirm that the equipment grounding well. Using an ionizer fan is recommended.

# **Reliability Test**

Item	Frequency/ lots/ samples/ failures	Standards Reference	Conditions
Precondition	For all reliability monitoring tests according to JEDEC Level 2	J-STD-020	1.) Baking at 85°C for 24hrs 2.) Moisture storage at 85°C/ 60% R.H. for 168hrs
Solderability	1Q/ 1/ 22/ 0	JESD22-B102-B And CNS-5068	Accelerated aging 155°C/ 24hrs Tinning speed: 2.5±0.5cm/s Tinning: A: 215°C/ 3±1s or B: 260°C/ 10±1s
Resistance to soldering heat		CNS-5067	Dipping soldering terminal only Soldering bath temperature A: 260+/-5°C; 10+/-1s B: 350+/-10°C; 3+/-0.5s
Operating life test	1Q/ 1/ 40/ 0	CNS-11829	1.) Precondition: 85°C baking for 24hrs 85°C/ 60%R.H. for 168hrs 2.) T <sub>amb</sub> 25°C; I <sub>F</sub> =20mA; duration 1000hrs
High humidity, high temperature bias	1Q/ 1/ 45/ 0	JESD-A101-B	T <sub>amb</sub> : 85°C Humidity: 85% R.H., I <sub>F</sub> =5mA Duration: 1000hrs
High temperature bias	1Q/ 1/ 20	HT specs.	T <sub>amb</sub> : 55°C I <sub>F</sub> =20mA Duration: 1000hrs
Pulse life test	1Q/ 1/ 40/ 0		$T_{amb}25$ °C, $I_f$ =20mA,, $I_p$ =100mA, Duty cycle=0.125 (tp=125 $\mu$ s,T=1sec) Duration 500hrs)
Temperature cycle	1Q/ 1/ 76/ 0	JESD-A104-A IEC 68-2-14, Nb	A cycle: -40 degree C 15min; +85 degree C 15min Thermal steady within 5 min 300 cycles 2 chamber/ Air-to-air type
High humidity storage test	1Q/ 1/ 40/ 0	CNS-6117	60 <u>+</u> 3°C 90+5/-10% R.H. for 500hrs
High temperature storage test	1Q/ 1/ 40/ 0	CNS-554	100 <u>+</u> 10°C for 500hrs
Low temperature storage test	1Q/ 1/ 40/ 0	CNS-6118	-40 <u>+</u> 5°C for 500hrs

Official Product	HT Part No. HT-297HQ/GQ	Your Part No.		Data Sheet No.
Tentative Product	********	*******		HDS-297-K134
Specifications are subject to changes for improvement without advance notice. Proprietary data, drawings, and company confidential all rights reserved.		2004/8/18	Version of 1.0	Page 13/13