Harvatek Surface Mount CHIP LEDs Approval Sheet Model No.: HT-193USD

Acknowledged by

Kevin Hung

Section Manager Production Engineering Dept.

foir chuang

Manager Production Engineering Dept.

Official Product	HT Part No. HT-193USD	Your Part No.		Data Sheet No.
Tentative Product	*****	****	HDS-193-K314	
	ect to changes for improvement Proprietary data, drawings, and ights reserved.	Sep-15-2005	Version of 1.0	Page 1/13

INTRODUCTION
ATTENTION: ELECTRICSTATIC DISCHARGE (ESD) PROTECTION
LABEL SPEC:
ELECTRO-OPTICAL CHARACTERISTICS
PACKAGE OUTLINE DIMENSION AND RECOMMENDED SOLDERING PATTERN FOR REFLOW SOLDERING
ABSOLUTE MAXIMUM RATINGS7
CHARACTERISTICS
PACKAGING TAPE, REEL, AND PACKING MODEL9
TAPE DIMENSION. 9 Reel Dimension 9 Packing Model. 10
DRY PACK
CAUTIONS OF PICK AND PLACE11
PRECAUTIONS11
REFLOW SOLDERING
LEAD SOLDER PROFILE
LEAD-FREE SOLDER PROFILE 12
CLEANING
RELIABILITY TEST

Official Product	HT Part No. HT-193USD	Your Part No.		Data Sheet No.
Tentative Product	******	*****		HDS-193-K314
	ect to changes for improvement Proprietary data, drawings, and ights reserved.	Sep-15-2005	Version of 1.0	Page 2/13

Introduction

- The information contained herein is presented only as a guide for the applications of our products. No responsibility is assumed by HARVATEK for any infringements of intellectual property or other rights of the third parties which may result from it use.
- HARVATEK is continually making an effort to improve the quality of its products. Nevertheless, semiconductor devices in general can malfunction or fail due to their inherent electrical sensitivity and vulnerability to physical stress. It is the responsibility of the buyer, when utilizing HARVATEK products, to comply with the standards of safety in making a safe design for the entire system, and to avoid situations in which a malfunction or failure of such HARVATEK products cause loss of human life, bodily injury or damage to property.
- The HARVATEK products listed in this document are intended for usage in general electronics (computer, personal equipment, office equipment, industrial robotics, domestic, etc...) These products are neither intended nor warranted for usage in equipment that requires extraordinarily high quality and/or reliability or a malfunction or failure of which may cause loss of human life or bodily injury.
- In developing your designs, please ensure that HARVATEK products are used within specified operating ranges as set forth in the most recent HARVATEK products specifications.
- Also, please keep in mind the precautions listed in this document.

Official Product	HT Part No. HT-193USD	Your Part No.		Data Sheet No.
Tentative Product	*****	****	HDS-193-K314	
	ect to changes for improvement Proprietary data, drawings, and ights reserved.	Sep-15-2005	Version of 1.0	Page 3/13

Product Specification

	Specification	Material	Quantity
lv	P: 45-71.5 mcd		
	Q: 71.5~112.5 mcd		
	R: 112.5-180 mcd		
	@20mA/ Ta= 25° C Tolerance: ±10%		
lambda(λ _D)	615-635 nm		
	@20mA/ Ta= 25° C Tolerance: ± 0.5 nm		
Vf	1.6-2.4 V		
	@20mA/ Ta= 25° C Tolerance: ± 0.05 V		
lr	< 100 µA @ V _R = 5 V		
Resin	Milky White	Epoxy resin	
Carrier tape	According to EIA 481-1A specs	Conductive black tape	4000pcs per reel
Reel	According to EIA 481-1A specs	Conductive black	
Label	HT standard	Paper	
Packing bag	220x240mm	Aluminum laminated bag/	One reel one bag
		no-zipper	
Carton	HT standard	Paper	Non-specified

Others:

Every mid-box will be loaded 5 reels. These 5 reels can be different in lot, lv, lambda, or Vf. Every reel will have an independent label to identify its specification and the mid-box there will have a corresponding label post on it.

ATTENTION: Electricstatic Discharge (ESD) protection



The symbol shown on the page herein to introduce 'Electro-Optical Characteristics'. ESD protection for GaP and AlGaAs is based chips is still necessary even though they are safe in low static-electric discharge. Material in

AllnGaP, GaN, or/and InGaN based chips are **STATIC SENSITIVE devices**. ESD protection has to considered and taken in the initial design stage.

If manual work/process is needed, please ensure the device is well protective from ESD during all the process.

Official Product	HT Part No. HT-193USD	Your Part No.		Data Sheet No.
Tentative Product	*****	****	HDS-193-K314	
	ect to changes for improvement Proprietary data, drawings, and ights reserved.	Sep-15-2005	Version of 1.0	Page 4/13

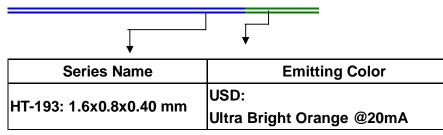
Label Spec.:

HARVATEK	k	Date: yyyy/mm/dd
CUSTOMER P/N:		
HARVATEK P/N:		QTY: PCS
IIII II IIIII III IIIIII II I III LOT NO:		
		QC
IV BIN: COLOR BIN	: VF:	

Customer P/N: To Be Defined

Harvatek P/N

H T - 1 9 3 USD



Lot No.

Ρ	1	2	2	3	0	Α	-	D	Т
1	2	3	4	5	6	7	8	9	10

Code 1	Code 2	Code 3	Code 4, 5	Code 6, 7	Code 9	Code 10
	Mfg. Year	Mfg. Month	Mfg. Date	Lots	Resin Color	Packaging
		1: Jan.				
	2: 2002	2: Feb.				
Internal Tracing Code	3: 2003 4: 2004	9: Sep.	1~31/ (30)	01~99, A,B,C…	D: Milky White	T: Taped Reel
Tracing Code		A: Oct.		А,В,С		
		B: Nov.				
		C: Dec.				

Official Product	HT Part No. HT-193USD	Your Part No.		Data Sheet No.
Tentative Product	*****	******		HDS-193-K314
	ect to changes for improvement Proprietary data, drawings, and ights reserved.	Sep-15-2005	Version of 1.0	Page 5/13

Iv Bin:

Color	Bin Code	Spec. Range
	Р	45-71.5 mcd
Orange	Q	71.5-112.5 mcd
	R	112.5-180 mcd

Color Bin:

Color	Bin Code	Spec. Range
Orange	-	615-635 nm

Vf Bin:

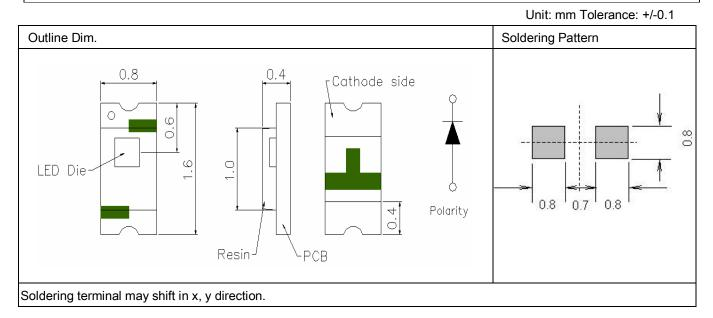
Color	Bin Code	Spec. Range
Orange	-	1.6-2.4V

Official Product	HT Part No. HT-193USD	Your Part No.		Data Sheet No.
Tentative Product	*****	*****		HDS-193-K314
	ect to changes for improvement Proprietary data, drawings, and ights reserved.	Sep-15-2005	Version of 1.0	Page 6/13

Electro-Optical Characteristics

							(I _F @ 20mA	λ, Ta 25 °C)
Code for parts Lightin	Linkting Color Mate	Material	V _F (V)		λ(nm)			l*∨(mcd)
		Lighting Color Material	typ	max	λD	λP	Δλ	Min
HT-193USD	Ultra Bright Orange	AllnGaP	1.9	2.4	622	636	17	45

Package Outline Dimension and Recommended Soldering Pattern for Reflow Soldering



Absolute Maximum Ratings

(Ta 25 °C)

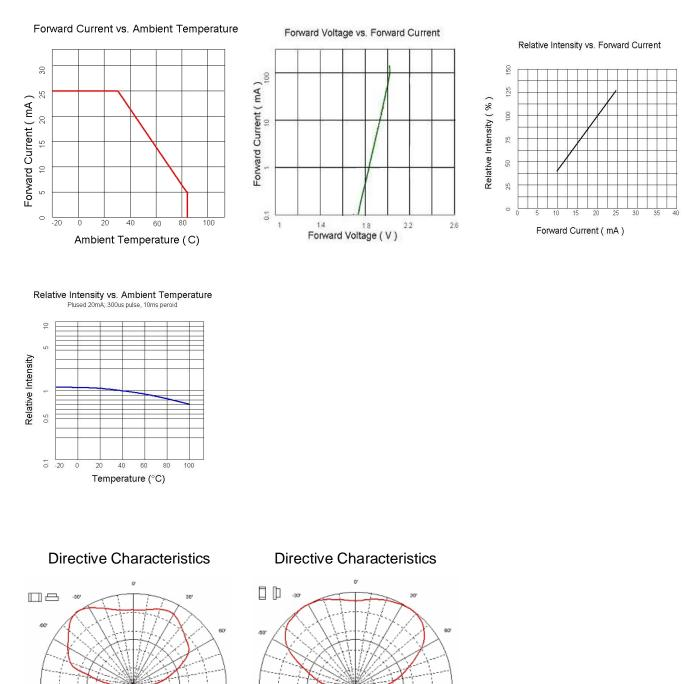
Series	P _d (mW)	I _F (mA)	I _{FP} (mA)	V _R (V)	I _R (uA)	T _{OP} (⁰C)	Т₅т (⁰С)
HT-193USD	72	30	100**	5	<100@ V _R = 5	-40~+80	-40~+85

** Condition for I_{FP} is pulse of 1/10 duty and 0.1msec width

Official Product	HT Part No. HT-193USD	Your Part No.		Data Sheet No.
Tentative Product	******	*****		HDS-193-K314
	ect to changes for improvement Proprietary data, drawings, and ights reserved.	Sep-15-2005	Version of 1.0	Page 7/13

Ultra Bright Orange HT-193USD 0603(1608)

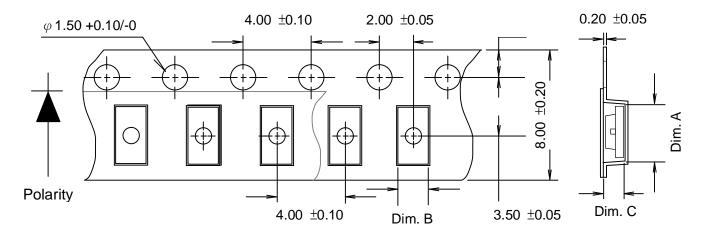
Characteristics



Official Product	HT Part No. HT-193USD	Your Part No.		Data Sheet No.
Tentative Product	*****	****		HDS-193-K314
	ect to changes for improvement Proprietary data, drawings, and ights reserved.	Sep-15-2005	Version of 1.0	Page 8/13

Packaging Tape, Reel, and Packing Model Tape Dimension

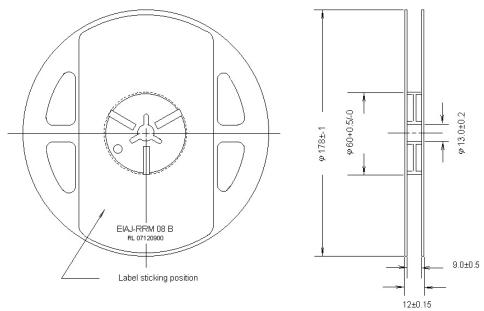
HARVATEK



Part No.	Dim. A	Dim. B	Dim. C	Q'ty/Reel
HT-193	1.8±0.1	0.95±0.05	0.60± 0.1	4K
				11

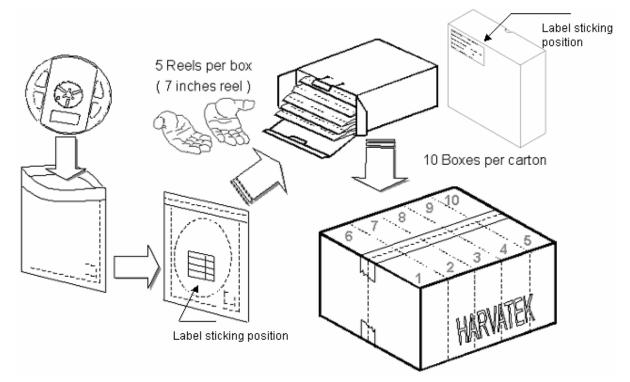
Unit: mm

Reel Dimension



Official Product	HT Part No. HT-193USD	Your Part No.		Data Sheet No.
Tentative Product	******	*****		HDS-193-K314
	ect to changes for improvement Proprietary data, drawings, and ights reserved.	Sep-15-2005	Version of 1.0	Page 9/13

Packing Model



5 boxes per carton is available according to shipping quantity.

Dry Pack

Any SMD optical device, like this chip LED, is **MOISTURE SENSITIVE device**. Avoid

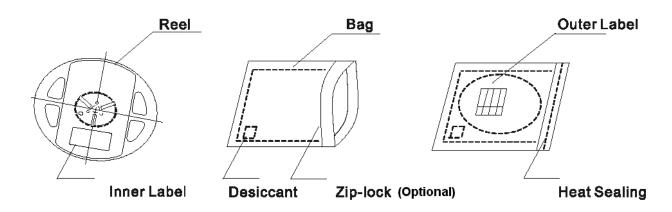
absorbing moisture at any time during transportation or storage. Every reel will be packaged in the moisture barrier anti-static bag (Specific bag material will depend upon customers' requirement or option). And the bag is well sealed before shipment.

By customer's requirement, we will put a humidity indicator in each moisture barrier anti-static bag before shipment.

The package is the following:

Official Product	HT Part No. HT-193USD	Your Part No.		Data Sheet No.
Tentative Product	*****	*****		HDS-193-K314
	ect to changes for improvement Proprietary data, drawings, and ights reserved.	Sep-15-2005	Version of 1.0	Page 10/13





Cautions of Pick and Place

It should be avoided to load stress on the resin during high temperature.

Avoid rubbing or scraping the resin by any object.

Electric-static may cause damage to the component. Please confirm that the equipment grounding well. Using an ionizer fan is recommended.

PRECAUTIONS

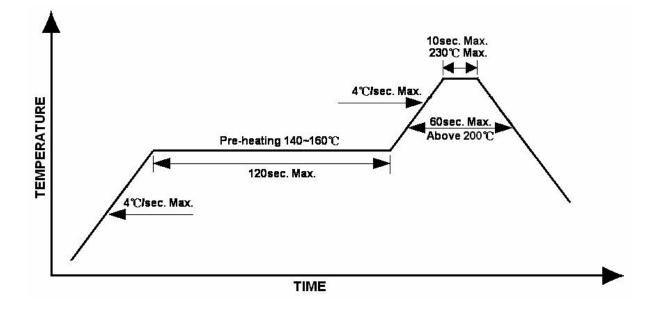
- 1. Avoid absorbing moisture at any time during transportation or storage.
- 2. Anti-Static process is needed especially when handling GaN, InGaN, and AlInGaP products.
- 3. It is suggested to connect the unit with a proper series current limit resistor. Avoid driving reverse voltage over the specification of LEDs when turning the unit ON/OFF.
- 4. Any application should refer to the specifications of absolute maximum ratings.
- 5. Avoid any direct contact with the viewing area.
- 6. If possible, assemble the unit in a clean room or dust-free environment.

Reflow Soldering

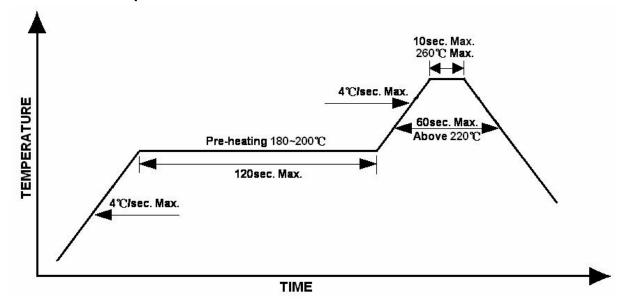
- Recommend tin glue specifications: Melting temperature: 178~192 °C
- Never take next process until the component is cooled down to room temperature after re-flow.
- The recommended re-flow soldering profile (measuring on the surface of the LED resin) is following:

Official Product	HT Part No. HT-193USD	Your Part No.		Data Sheet No.
Tentative Product	*****	****		HDS-193-K314
	ect to changes for improvement Proprietary data, drawings, and ights reserved.	Sep-15-2005	Version of 1.0	Page 11/13

Lead Solder profile



Lead-free Solder profile



Official Product	HT Part No. HT-193USD	Your Part No.		Data Sheet No.
Tentative Product	*****	*****		HDS-193-K314
	ect to changes for improvement Proprietary data, drawings, and ights reserved.	Sep-15-2005	Version of 1.0	Page 12/13

Cleaning

The conditions of cleaning after soldering:

An alcohol-based solvent such as isopropyl alcohol (IPA) is recommended.

TemperaturexTime: <50 °Cx30sec, or <30 °Cx3min

Ultra sonic cleaning: < 15W/ bath; Bath volume: 1liter max.

Curing: 100 ^OC max, <3min

Do not contact with component on the assembly board.

Reliability Test

Item	Frequency/ lots/ samples/ failures	Standards Reference	Conditions
Precondition	For all reliability monitoring tests according to JEDEC Level 2	J-STD-020	1.) Baking at 85°C for 24hrs 2.) Moisture storage at 85°C/ 60% R.H. for 168hrs
Solderability	1Q/ 1/ 22/ 0	JESD22-B102-B And CNS-5068	Accelerated aging 155°C/ 24hrs Tinning speed: 2.5 <u>+</u> 0.5cm/s Tinning: A: 215°C/ 3 <u>+</u> 1s or B: 260°C/ 10 <u>+</u> 1s
Resistance to soldering heat		CNS-5067	Dipping soldering terminal only Soldering bath temperature A: 260+/-5°C; 10+/-1s B: 350+/-10°C; 3+/-0.5s
Operating life test	1Q/ 1/ 40/ 0	CNS-11829	 Precondition: 85°C baking for 24hrs 85°C/ 60%R.H. for 168hrs T_{amb}25°C; I_F=20mA; duration 1000hrs
High humidity, high temperature bias	1Q/ 1/ 45/ 0	JESD-A101-B	T _{amb} : 85°C Humidity: 85% R.H., I _F =5mA Duration: 1000hrs
High temperature bias	1Q/ 1/ 20	HT specs.	T _{amb} : 55°C I _F =20mA Duration: 1000hrs
Pulse life test	1Q/ 1/ 40/ 0		T _{amb} 25°C, I _f =20mA,, I _p =100mA, Duty cycle=0.125 (tp=125 µ s,T=1sec) Duration 500hrs)
Temperature cycle	1Q/ 1/ 76/ 0	JESD-A104-A IEC 68-2-14, Nb	A cycle: -40 degree C 15min; +85 degree C 15min Thermal steady within 5 min 300 cycles 2 chamber/ Air-to-air type
High humidity storage test	1Q/ 1/ 40/ 0	CNS-6117	60 <u>+</u> 3°C 90+5/-10% R.H. for 500hrs
High temperature storage test	1Q/ 1/ 40/ 0	CNS-554	100 <u>+</u> 10°C for 500hrs
Low temperature storage test	1Q/ 1/ 40/ 0	CNS-6118	-40 <u>+</u> 5°C for 500hrs

Official Product	HT Part No. HT-193USD	Your Part No.		Data Sheet No.
Tentative Product	*******	*****		HDS-193-K314
Specifications are subject to changes for improvement without advance notice. Proprietary data, drawings, and company confidential all rights reserved.		Sep-15-2005	Version of 1.0	Page 13/13